CARDON TREATMENT TABLE (CTT)

MOST POPULAR MULTI-PURPOSE TABLE



The Cardon Treatment Table is the most popular orthopaedic treatment table. This table features an adjustable head and leg section with a fixed center section. In addition, this table is available with the optional NEW ergonomic center section with collapsible sides to allow closer access to the patient. This table adjusts to multiple positions permitting optimization of patient positioning on the table.

SOFT TOUCH TECHNOLOGY

Cardon's patented Soft Touch Footswitch has been strategically positioned on the base of your treatment table. Minimal amount of pressure applied by your foot will raise and lower the table with ease.





CARDON TREATMENT TABLE

STANDARD MODEL:

| 3 Section Table | | | |
|---------------------------------------|--|--|--|
| Electric Hi-Lo Control | Soft Touch Footswitch | | |
| Height Adjustment | 19" - 38" | | |
| Face Cut-Out on Head Section | Keyhole cut-out with filler | | |
| Head Section Adjustment | Positive locking system with dual head support | | |
| Center Section | Fixed | | |
| Leg Section Adjustment | Gas spring | | |
| Caster System | Dual lever retractable (4" casters) | | |
| Frame Construction | High strength seamless tubular frame | | |
| Frame Color | Powder coat in Gunmetal Grey, Black or White | | |
| Upholstery Foam | 1.5" thick | | |
| Antimicrobial Naugahyde Upholstery | Over 60 upholstery color options | | |

SPECIFICATIONS:

| Lifting Capacity | 500 lbs. |
|---------------------------|---|
| Dimensions | 27" x 77" (Customizable width from 25" - 30") |
| Power Supply | 120 Volt AC 60 Hz. Max. 2.5 Amp. |
| Fire Retardant Upholstery | ✓ |

OPTIONAL ACCESSORIES:

| Dua | l gas s | pring f | or leg | section |
|-----|---------|---------|--------|---------|
| | | | | |

Custom foam upgrade

3-piece head section with variable position armrests

Massage head section with variable position armrests

Center section with collapsible sides

Heel assists

Examination paper holder

Extra foot pedal

Osteopathic head section

Rear leg soft touch footswitch configuration

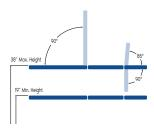
Battery powered


Charger for battery



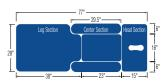


Optional rear leg soft touch footswitch configuration





Standard Model



Center Section with Collapsible Sides

